PHILIPS Lighting



Coreline tempo large

BVP130 LED160-4S/740 PSU OFA52 ALU C1KC3

CORELINE TEMPO LARGE - LED module, system flux 16000 lm - 4th generation, screw fixation - 740 neutral white - Optiflux asymmetrical axis angle 52°

CoreLine tempo large delivers on the CoreLine promise of innovative, easy to use and high quality luminaires. A narrow range of options makes it easy to find the best lux-for-lux replacement for 150W, 250W, and 400W HID lamps. The CoreLine tempo large floodlighting range offers lumen packages for many different application areas as well as a choice of high-performance asymmetrical and symmetrical optics. The installation is made easy thanks to the U-shaped universal mounting bracket and the external quick 3-poles connector. It is an ideal solution for outdoor areas such as tempo floodlights for industrial/commercial areas, parking lots, etc.

Product data

General information	
Number of light sources	60 pcs
Lamp family code	LED160-4S [LED module, system flux 16000
	lm]
Lamp version	4S [4th generation, screw fixation]
Light source color	740 neutral white
Light source replaceable	Yes
Number of gear units	1 unit
Driver/power unit/transformer	Power supply unit
Driver included	Yes
Optical element	-
Optical cover/lens type	Flat glass
Luminaire light beam spread	52° x 102°
Connection	External connector

Cable	Cable 1.0 m with plug Wieland/Adels
	compatible 3-pole
Protection class IEC	Safety class I
Flammability mark	For mounting on normally flammable surfaces
CE mark	CE mark
ENEC mark	ENEC mark
UL mark	-
Warranty period	5 years
Optic type outdoor	Optiflux asymmetrical axis angle 52°
RAL color	Gray aluminum (9007)
Remarks	*-Per Lighting Europe guidance paper
	"Evaluating performance of LED based
	luminaires - January 2018": statistically there
	is no relevant difference in lumen

Coreline tempo large

	maintenance between B50 and for example
	B10. Therefore, the median useful life (B50)
	value also represents the B10 value. * At
	extreme ambient temperatures the luminaire
	might automatically dim down to protect
	components
Constant light output	No
Spare parts available	Yes
Number of products on MCB of 16 A type	8
В	
Lifecycle services	Maintenance services
Photobiological risk	Photobiological risk group 1@200mm to
	EN62778
Product recyclability	95%
EU RoHS compliant	Yes
WEEE mark	WEEE mark
Light source engine type	LED
Accessory PFC	N/A
Serviceability class	Class C, luminaire without serviceable parts,
	not serviceable
Product family code	BVP130 [CORELINE TEMPO LARGE]
Light technical	
Upward light output ratio	0
Standard tilt angle posttop	0°
Standard tilt angle side entry	0°
Operating and electrical	
Input Voltage	220 to 240 V
Input Frequency	50 to 60 Hz
Inrush current	53 A
Inrush time	0.3 ms
Driver current	780 mA
Power Factor (Max)	0.9
Power Factor (Min)	0.99
Power Factor (Nom)	0.9
<u></u>	
Controls and dimming	
Dimmable	No
Mechanical and housing	
Housing Material	Aluminum die cast
-	
Reflector material	Acrylate
Reflector material Optic material	
Optic material	Polymethyl methacrylate
Optic material Optical cover/lens material	Polymethyl methacrylate Glass
Optic material Optical cover/lens material Fixation material	Polymethyl methacrylate Glass Aluminum
Optic material Optical cover/lens material	Polymethyl methacrylate Glass

Overall length	340.5 mm
Overall width	422 mm
Overall height	40 mm
Effective projected area	0.15 m²
Color	Gray
Dimensions (Height x Width x Depth)	40 x 422 x 341 mm

Approval and application	
Ingress protection code	IP66 [Dust penetration-protected, jet-proof]
Mech. impact protection code	IK08 [5 J vandal-protected]
Surge Protection (Common/Differential)	Luminaire surge protection level until 6 kV
	differential mode and 8 kV common mode
Sustainability rating	-
Initial performance (IEC compliant)	

Initial luminous flux (system flux)	16000 lm
Luminous flux tolerance	+/-7%
Initial LED luminaire efficacy	130 lm/W
Init. Corr. Color Temperature	4000 K
Init. Color Rendering Index	70
Initial chromaticity	(0.382, 0.379) SDCM <5
Initial input power	126 W
Power consumption tolerance	+/-10%
Init. Color Rendering Index Tolerance	+/-2

Over time performance (IEC compliant)		
Control gear failure rate at median	7.5 %	
useful life 75000 h		
Lumen maintenance at median useful	L80	
life* 75000 h		

Application conditions

Ambient temperature range	-40 to +50 °C
Performance ambient temperature Tq	25 °C

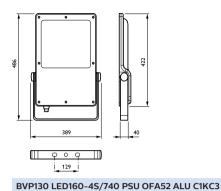
Product data

Full product code	871869909641000
Order product name	BVP130 LED160-4S/740 PSU OFA52 ALU
	C1KC3
EAN/UPC - Product	8718699096410
Order code	912300023662
Numerator - Quantity Per Pack	1
Numerator - Packs per outer box	1
Material Nr. (12NC)	912300023662
Net Weight (Piece)	7.500 kg

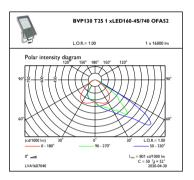


Coreline tempo large

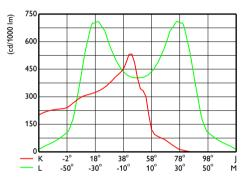
Dimensional drawing



Photometric data



OFPC1_BVP130T251xLED160-4S7400FA52



OFCS1_BVP130T251xLED160-4S7400FA52



© 2022 Signify Holding All rights reserved. Signify does not give any representation or warranty as to the accuracy or completeness of the information included herein and shall not be liable for any action in reliance thereon. The information presented in this document is not intended as any commercial offer and does not form part of any quotation or contract, unless otherwise agreed by Signify. Philips and the Philips Shield Emblem are registered trademarks of Koninklijke Philips N.V.

www.lighting.philips.com 2022, December 15 - data subject to change